



Prevention Department Navigation Systems Division SCF -**Small Craft Facility** Updating



NOAA - AUXILIARY PARTNERSHIP







SCF Training Program

Presented by members of the

US Coast Guard Auxiliary Navigation Systems Division Team Staff



Prevention FOCUS of the Correcting situations before they become a problem for the Scient Program

Accuracy

- Guideline for interviewing facility owners/managers.
- Worksheet that organizes your interview and insures that you collect all the necessary information.

Quality / Credibility

- On-scene confirmation of data by the observer.
- Business cards and brochures as evidence of the existence of the facility.
- Chartlets that identify location of the facility on the local SC nautical chart.

Professionalism

• A computer generated report enhances credibility.

SCF Program Tools

- NS-SC01 Small Craft Facility Hand Out.
 - In the handout package.
- NS-SC02 Small Craft Facility Training Guide. Download from <u>www.uscgaan.com</u>
- NS-SC03 Small Craft Facility Field Report.

In the Handout package.

- NS-SC04 Small Craft Facility Field Report sample report. Download from <u>www.uscgaan.com</u>
- NS-SC05 Small Craft Facility Training Presentation. You are viewing it.

Presentation Objectives

- To acquire a general knowledge of the criteria for qualifying a Small Craft Facility for inclusion on a SC Chart.
- To become familiar with the items in a Small Craft Facility that need to be reported.
- To learn how to prepare and forward accurate, complete, credible and professional SCF reports to NOAA.

The available Small Craft Facility training support:

- Information from an on-line "<u>NS-SC02 Small</u> <u>Craft Facility Training Guide.</u>"
- Visual self-instruction from this "SCF05 SCF Training Presentation" on-line.
- On-line <u>NS-SC03 SCF Field Report</u> that can be used to prepare professional looking reports on your home PC.
- Personal mentoring to help you become a proficient SCF reporter in a short period of time.

Documents needed for SCF Reporting.

The "*NS-SC02-SCF Training Guide" is* available on the Small Craft Facility Web Page at the Navigation Systems Division Web Site.

Currently available at <u>www.uscgaan.com</u>

Click on the SCF Web Page.

... needed for reference.

D)

 \bigcirc

C

N

T

S

- Current SC-Small Chart NOAA Chart of your AOR.
- Aerial Photos of the area. (Google)
- Coast Pilot for your AOR. Available on line.
 Print only the pages that report the data for the
 - AOR where you operate your boat.
 - References from the Internet.
 - Light List. (Available on line)

Reminder of your Operational Role

P

 \bigcirc

R

Т

N

All Auxiliary vessels while underway should be checking all Aids to Navigation and charts for every type of discrepancy on ATONS (Federal Aids), PATONS (Private Aids), Bridges, Nautical Charts and Small Craft Facilities.

Make it a practice to report all your observations within 24 hours.

PLANNING IS CRITICAL TO SUCCESS

You have to take the time to pre-plan your Small Craft Reporting events.

... for SCF planning.

Reference the latest edition Nautical Chart.

Provided free from NOAA when a valid SCF report is accepted by NOAA with an attached chartlet.

Correct your chart to the latest LNM-Local Notice to Mariners

Writing instrument. (0.5 automatic with HB lead)



NS-SC03-Small Craft Facility Field Report

P... for SCF success.

Without a plan, you are doomed to failure!

Review a practical area of your chart at a time. Make it easy on yourself.

Prepare a list of the facilities that you plan to check in the order that you plan to check them.

Use the NS-SC03-SCF Field Report for recording the information while conducting the interview. ... for SCF Reporting. **Check comparative data about** the site in the Coast Pilot. All definitions, specifications and narratives about an area must correspond. **Recheck your GPS on site** against a charted object to insure it is operating accurately. Note this action on your SCF report.

P... for SCF Reporting.

Visit the site to validate that the information received from the POC corresponds to your observations at the facility.

Use your camera to gather further evidence.



P... for SCF reporting. **ANY QUESTIONS ABOUT PLANNING** FOR A SMALL **CRAFT FACILITY** UPDATING **MISSION?**



Preparing NS-SC03 SCF Field Report How to prepare and use this SCF tool. Follow along and reference the worksheet copy that is in your hand out. Copy is available in handout.

SCF Criteria

- SCF is listed on a SC-Small Craft Chart.
- SCF is a **public facility**.
- SCF has an **approach depth** show the depth.
- SCF has **depth alongside** show the depth.
- SCF has to have <u>Transient Berths</u> or <u>Moorings</u> available to the general public – show the number available.
- SCF has to have a <u>Pump-Out Station</u> or have one available nearby under municipal control.
- SCF must <u>sell fuel</u> to the general public gasoline or diesel.

SCF Program NOAA Credit is awarded upon receipt of:

NS-SC03-SCF Field Report

- Copy of chart section showing the item or object being reported.
- The other pertinent documented evidence.
- Submit the info to NOAA via your DSO-AN.
- Acknowledgement provided via DSO-AN.



Small Craft Facility Updating

Enhance your Chart Update Reports with data on every Marine Facility within your AOR.

SCF Visit Frequency

- Can be reviewed on an annual basis.
- You can use:
 - OPFAC while underway on a Safety or ATON Patrol.
 - By private vehicle or on foot.
 - Conduct as part of a PV visit.

SCF reporting criteria review

- To be reportable, the Small Craft Facility must:
 - Charted on a Small Craft Chart.
 - Have an approach depth.
 - Have an alongside depth.
 - Have a pump out facility (or have access to a municipality or community facility).
 - Sell fuel (Diesel or Gas)
 - Provide transient berths and/or moorings. (in addition to its regular facilities.)
 - Must be a public use facility, not private.

SCF reporting criteria . . .

When the Small Craft Facility does not meet the SCF criteria, submit your facility report as a ENC – Electronic Nautical Chart update.

Check whether the Facility is referenced in the Coast Pilot.

Review your nautical chart. If not charted, you may submit a chart update for the facility.

Check that the dock size is chartable. Use the NS-CU07 Vertical and Horizontal Error Calculator

SCF reporting criteria . . .

When the Small Craft Facility is listed but has been discontinued, or does not meet the criteria for a SCF, report it as a **Small Craft Facility "Discontinue.**" Explain the reason for the report.

The Coast Pilot will be sent a copy of this report and, if it is listed in the Coast Pilot, will remove it.

You don't have to submit a separate Coast Pilot Update report.

Uniforms

As a representative of the Coast Guard Auxiliary, you should be in the proper uniform while conducting a Small Craft Facility reporting mission.

If not operating under orders, notify your FC or VFC prior to the start of this mission.

Requirement

As a representative of the USCGAUX, you must always act in a professional manner and be knowledgeable about the procedure for verifying a Small Craft Facility.

You are the Coast Guard to the facility owner.

Visit Procedure

- 1. Focus the visit on the owner/manager.
- 2. Introduce yourself and provide a clear explanation of the purpose of the visit.

Explain that you are participating in an Auxiliary program to update Small Craft Charts with marine facility information in support of NOS/NOAA charts and other publications.

 Demonstrate how the information is used: Show a Small Craft Chart. Show Coast Pilot references. Indicate that other almanacs and ENCs pick up information from NOAA.

Visit Procedure

- 4. Be prudent when answering questions.
 - Avoid technical questions outside your expertise.
 - Never perform measurements or any other technical activity regarding the data that you receive.
- 5. <u>Simply record the data as it is presented</u>.
- 6. Be discreet when you don't have an answer to a question.
 - Refer the owner/operator to the nearest Coast Guard unit.
 - Follow up and the get the owner an answer.

Visit Procedure

7. Close out your visit with a summary

- Review the information that you received and recorded on the USCGAUX Small Craft Facility Workshop.
- Express appreciation for the level of cooperation that was provided.

How to Get Credit for your Chart Updating and Small Craft Facility reporting activities:


> Use a 7030 Activity Report – Mission Report – Individual referencing Mission Code 41.

Submit your report to your IS Staff Officer for entry in AUXDATA within 15 days. Type of Resource Individual Mission

Remarks Show reason for the mission

DEPARTMENT OF TRANSPORTATION								U. S. Coast Guard Auxiliary												Division Flotilla	10 7	ſ
U.S. COAST GUARD ANSC-7030 (3-02)								Activity Report - Mission												MISSION DATE DDMMMYY		
SECT	SECTION I TYPE OF RESOURCE								Air		Boat Radio			X Unit/Individual			1-Jan-03					
SECT	ION II				liss			RT MISSION and FINISH TIME. (See Mission Numbers attached														
											H TIME	E. (See I	Missio	n Nur	mbei	rs at	tached					
	Use change boxes if mission ch START					Change 1				Chan	ge 2	Change 3			Change 4 Cl		Chan	ge 5	FINIS	-		
	TIME			12 00													Ĵ			•	1430	
MIS		<mark>41</mark>																				
	SECT	ION III	A	СТ	IVIT	Y LOG	DETA	AIL.														
Location : Dorchester Yacht C							lub						Facility F					Reg No.:				
Number	er of			PATROL STATUS								,	WATERS			Order Number						
Assists:	: Reimbu				rsable Non-rein				mbursat	ursable Navigal				ole	le Sole State							
SAR		Lives Saved					Persons Assisted					Pr	Property-value in The			The	ousands			Case Number		
SAR 1																					\square	
SAR 2 SAR 3															-+				_			+
SAR 4																						+
ATON	Federal ATON Discrepancies Federal ATONS Watching Properly										PATON Discrepancies				Bridge Discrepan			iscrepancy				
						PATONS Watc					ning Properly						Bridges Watching Properly					
SECTION IV CREW ASSIGNMENTS																						
	Member					Last Name an				and Initi	d Initials			Trainee			Local Notes (non-AUXDATA)					
Lead		<mark>3</mark>	8 84		·		<u>Larkin</u>	F. J								Small Craft Facility Report - DYC				YC		
1																						
2																						
3 4																						
	SECTION V REMARKS																					
1																						_
																						-
																						-
							10.0	000) (-1					0000						
								'029) for I for Tra														
	Date submitted						01	01 JAN 03 Frank					Larkin							Report	1	
AAC KIT 06 (01/08/03) FJL							Submitting Member Name (Print)									Number	1	L				






You are urged complete and submit a NS-SC03-Small Craft Facility Field Report on your marina or yacht club.

Fully document your report! Mail it to the DSO-AN





You are invited to join or form a "Division Chart Updating Team"

Help us check all of the Small Craft Facilities located within your Division's area of operation.





THANK YOU